

Managing programmes and projects effectively in public-private partnerships (PPP)

Julian Humphreys
Programme Manager
Community Health Partnerships





Presentation Synopsis

- In 2017, Community Health Partnerships (CHP) decided to consolidate its programme and project processes in order to have a single version of the truth and, following a procurement process, selected Antura Projects as its new PPM tool to do so.
- As head tenant for the £2.5bn NHS LIFT estate, CHP is responsible for the overall management of 308 primary and community healthcare buildings across England, taking a lead on asset change in collaboration with its private sector partners.
- This presentation will cover CHP's journey so far, providing insight into a real implementation of a PPM tool within an already prescribed process.



Contents

- Who am I?
- Who are CHP?
- What do CHP do?
- What do I do? (CHP Developments)
- Why PPM?
- Selection
- Experience to date
- Issues
- Next
- Questions





My name is ... Julian Humphreys

- Civil Engineering and Construction Management background
- Community Health Partnerships (07/17)
- Warwickshire County Council
- CITB / Construction Skills
- Main Contractors
- MCIOB
- FCMI
- MAPM
- PRINCE 2 certified





Who are CHP

- Originally incorporated in 2001
- Community Health Partnerships Ltd or CHP, is a limited company
- Wholly owned by the Secretary of State for Health and Social Care.
- Head Tennant 308 Properties
- 49 NHS LIFT Companies across England
- Almost £2.5bn has been invested in community assets
- Public in PPP (40%)





18 Year of NHS LIFT







LIFT projects are in areas with above average health needs

342 schemes delivered by 49 LIFTCos



333 schemes owned by 49 LIFTCos



308 schemes leased by CHP







Benefits of LIFT

Flexible model

Supports primary care, acute services & wellbeing and local authority integrated services

Option to purchase the

LIFT facility at the end of the lease!

40% public sector ownership.
Ensuring stewardship of the public interest







LIFT delivering for Acute, Mental Health & Community Trusts

67 schemes with circa 1,000m² Trust occupancy



Health and Well-Being Centres

8 schemes with health and leisure facilities



Integrated Council, Public Services & Libraries

45 schemes across 21 local authorities, including 24 public libraries



Housing

14 schemes include or have facilitated the delivery of housing units



One size fits all



Source: Kings Fund



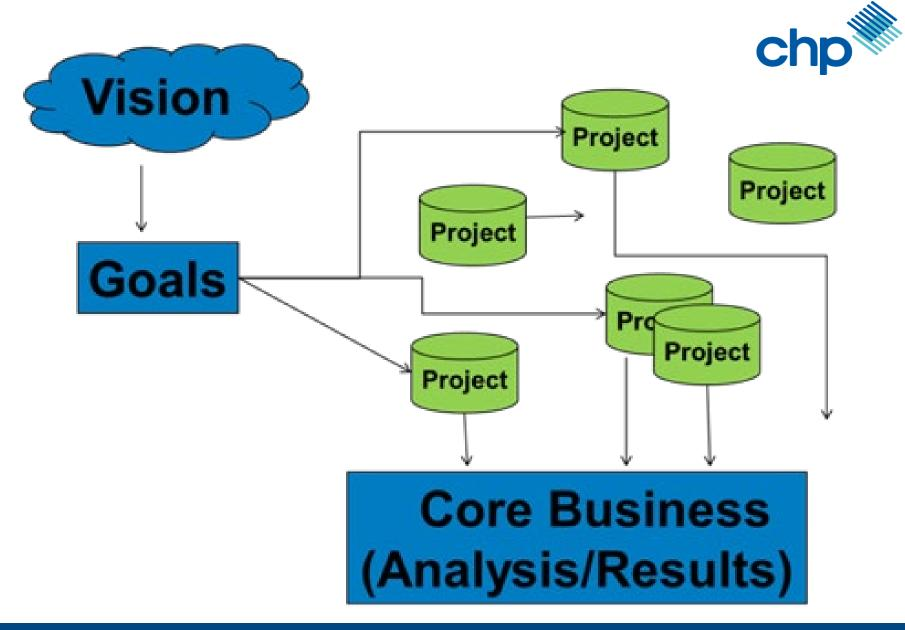




CHP Commercial - Developments

- New Build
- Variations
- Feasibility / Strategic Options
- Ad Hoc
- Programme Void reduction and improved utilisation
- Multiple Stakeholders Tenants / Landlord(s) / Commissioners
- Current (Active)
 - New Build 7
 - Variations 27











From

- Word
- Excel
- MS Project
- Ad hoc
- G Drive
- H Drive
- Laptop
- One Drive / Google Drive / Sharepoint
- Resources
- Single version of the "truth"

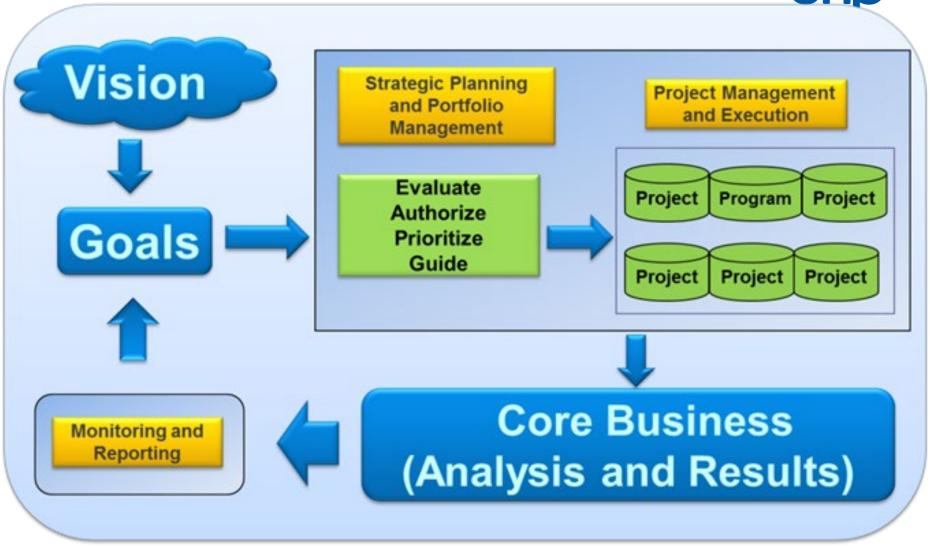




Why PPM

- A. Ineffective project prioritization;
- B. Missed opportunities for collaboration and efficiency improvements;
- C. Inappropriate assignment of resources;
- D. Overlap and conflict of roles between internal functions;
- E. Misalignment of strategy and goals.










The CHP Variations Process












PPM Process

- Tender Brief
 - Essential
 - Desirable
- Bids
- Presentation
- Evaluation
 - Quantitive
 - Qualitative
- Review
- Recommendation
- G9 Framework





Why Antura...



- Match to Brief
- Value
- Flexibility
- Customise
- Web based

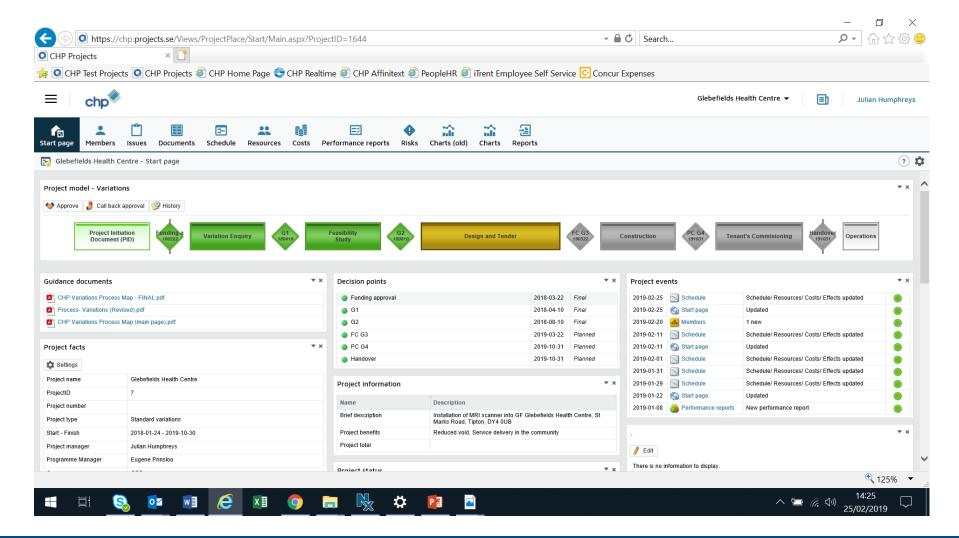


Story so far

- Data Migration Jan 18
- In use from Mar 18
- Resources change
- Internal Review Feb 19
- Essential
- Use
- Refine
- Grow

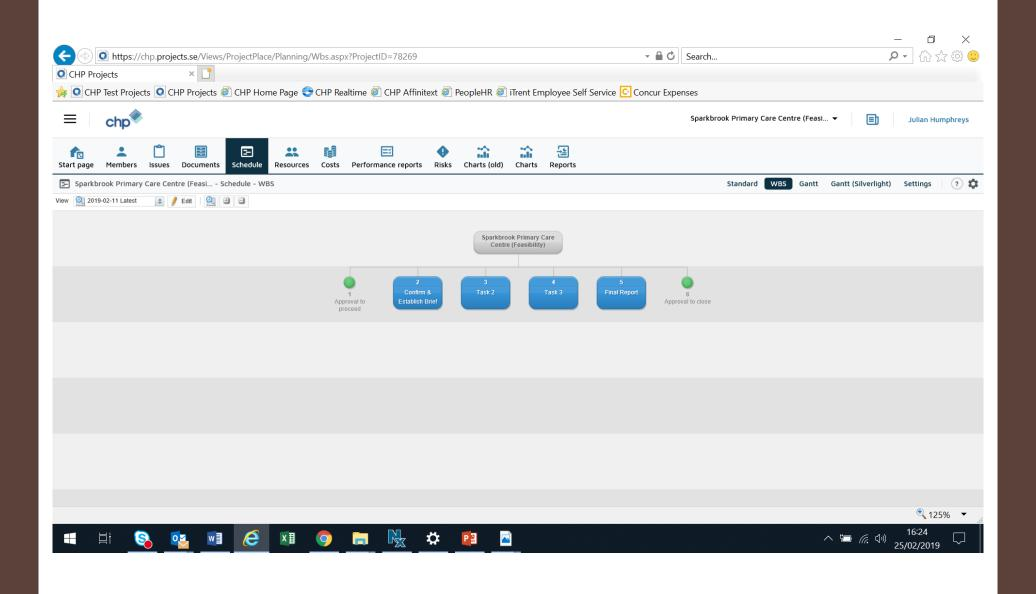












Project	Task	Time type	Total		Apr -18	May -18	Jun -18	Jul -18	Aug -18	Sep -18	Oct -18	Nov -18	Dec -18	Jan -19	Feb -19	Mar -19	18-19
1 Ad hoc Other		Planned	156.00		12.60	13.80	12.60	13.20	13.80	12.00	13.80	13.20	12.60	13.80	12.00	12.60	156.0
2 Ad hoc Other (Leave)		Planned	280.00		22.62	24.77	22.61	23.69	24.77	21.54	24.77	23.69	22.62	24.77	21.54	22.61	280.0
Attwood Green Health Centre (Feasibility)		Planned	63.00		0.00	0.00	4.00	14.80	9.20	8.00	12.40	14.60	12.00	0.00	0.00	0.00	75.0
4 Canvey Primary Care Centre		Planned	96.00		12.60	2.40	12.00	8.80	9.20	8.00	10.20	4.80	4.20	4.60	5.00	4.20	86.0
5 Capital Programme 18-19		Planned	118.00		12.80	10.80	16.40	8.80	9.20	8.00	9.20	8.80	8.40	9.20	8.00	8.40	118.0
6 Coleman Health Centre (Feasibility)		Planned	80.00		0.00	0.00	4.00	17.60	18.40	16.00	18.40	5.60	12.00	0.00	0.00	0.00	92.0
7 Finchley Memorial Hospital CT		Planned	88.00		8.40	9.20	8.40	8.80	9.20	8.00	0.00	0.00	0.00	0.00	0.00	0.00	52.0
8 Finchley Memorial Hospital Mammography		Planned	78.00		8.40	9.20	8.40	8.80	9.20	8.00	0.00	0.00	0.00	0.00	0.00	0.00	52.0
9 Foleshill (18-19)		Planned	704.00		28.37	31.08	28.38	29.72	31.08	27.03	31.08	29.72	28.38	31.08	27.02	28.38	351.3
10 Garland Road Health Centre (18-19)		Planned	78.00		0.00	0.00	3.82	8.41	8.80	7.64	8.80	8.41	8.03	8.79	7.65	7.65	78.0
11 Glebefields Health Centre		Planned	134.00		12.60	13.80	12.60	13.20	13.80	12.00	13.80	13.20	12.60	12.00	4.40	0.00	134.0
12 Gracefield Gardens Primary Care Centre		Planned	104.00		8.40	13.20	8.40	6.80	9.20	8.00	9.20	8.80	8.00	7.60	8.00	8.40	104.0
13 Heart of Hounslow Health Centre		Planned	78.00		8.40	9.20	8.40	8.80	9.20	8.00	9.20	8.80	0.00	0.00	0.00	0.00	70.0
14 Kenworthy Road Health Centre (18-19)		Planned	34.00		0.00	0.00	4.00	6.40	4.60	4.00	4.60	4.40	6.00	0.00	0.00	0.00	34.0
15 Lakeside Health Centre FF		Planned	78.00		8.40	9.20	8.40	8.80	9.20	0.00	0.00	0.00	0.00	0.00	0.00	0.00	44.0
16 Lakeside Health Centre GF		Planned	78.00		8.40	9.20	8.40	8.80	9.20	0.00	0.00	0.00	0.00	0.00	0.00	0.00	44.0
17 License to Alter Principle		Planned	48.00		4.80	6.40	10.80	8.80	1.20	4.00	11.20	0.80	0.00	0.00	0.00	0.00	48.0
18 Long Eaton Health Centre (Feasibility)		Planned	84.00		0.00	0.00	8.00	17.60	18.40	16.00	18.40	5.60	0.00	0.00	0.00	0.00	84.0
9 RHIC Midlands & East		Planned	104.00		8.40	9.20	8.40	8.80	9.20	8.00	9.20	8.80	8.40	9.20	8.00	8.40	104.0
20 The Barkantine Centre		Planned	78.00		0.00	0.00	2.00	8.80	9.20	8.00	0.00	0.00	0.00	0.00	0.00	0.00	28.0
21 Waldron		Planned	78.00		8.40	9.20	8.40	8.80	9.20	8.00	9.20	8.80	8.40	9.20	8.00	8.40	104.0
22 Variation Process review & refine		Planned	104.00		8.40	9.20	8.40	8.80	9.20	8.00	9.20	8.80	8.40	9.20	8.00	8.40	104.0
23 Washwood Heath Primary Care and Wellbeing Centre (18-19)		Planned	86.00		0.00	0.00	4.30	8.60	8.99	7.81	9.00	8.60	8.20	9.00	7.81	8.21	80.5
24 Village Community Medical Centre (18-19)		Planned	104.00		0.00	0.00	5.58	11.16	11.67	10.15	11.67	11.16	10.65	11.67	10.15	10.14	104.0
25 Wilson Health and Wellbeing Campus		Planned	195.00		0.00	0.00	5.00	22.00	23.00	20.00	23.00	22.00	21.00	23.00	20.00	16.00	195.0
vilson realitrand wellbeing Campus		Flatilieu	193.00		0.00	0.00	3.00	22.00	23.00	20.00	23.00	22.00	21.00	23.00	20.00	10.00	193.0
Total		Planned	3128.00		181.99	189.85	231.69	298.78	298.11	246.17	266.32	218.58	199.88	183.11	155.57	151.79	2621.8
Total		Planned	_3128.00		181.99	189.85	231.69	298.78	298.11	246.17	266.32	218.58	199.88	183.11	155.57	151.79	2621.8
All projects all years																	
		Full Year	2080	Avg	173	173	173	173	173	173	173	173	173	173	173	173	2080.0
				WD	168	184	168	176	184	160	184	176	168	184	160	168	
				Avg	(9)	(17)	(58)	(125)	(125)	(73)	(93)	(45)	(27)	(10)	18	22	
				WD	(14)	(6)	(64)	(123)	(114)	(86)	(82)	(43)	(32)	1	4	16	
Chart Title																	
					Apr	May	Jun	Jul	Aug	Sep	Oct	Nov	Dec	Jan	Feb	Mar	
40					-0.2	-0.4	-1.5	-3.1	-3.1	-1.8	-2.3	-1.1	-0.7	-0.2	0.4	0.5	
40																	
20			_		21	23	21	22	23	20	23	22	21	23	20	21	
0	10 1	10 F-h 40 M	. 10						Julian	Humphre	eys:						
Apr 18 May -18 Jun -18 Jul -18 Aug -18 Sep -18 Oct -18 Nov -18 De (20)	ec -18 Jan	19 Feb -19 Ma	ir -19							month	_						
(20)																	
(40)																	
(40)																	
(60)																	
(60)																	
(60) (80) (100)																	
(60)																	
(60) (80) (100)																	



Benefits

- Consistent
- Reporting
- Single source
- History
- Access
- Scalability
- Resource management
- Predictability of milestones





Issues

- Team changes
- Linked systems
- Time
- Language
 - Issues = To do
 - Risk
- Documents



Next

- Refine
- Tailor
- Adapt
- Default
- External





Designed it














THE CONSTRUCTION INDUSTRY EXPLAINED





Questions?

Contact

J S Humphreys BSC MCIOB FCMI MAPM

Programme Manager

Community Health Partnerships



www.linkedin.com/in/julianhumphreys